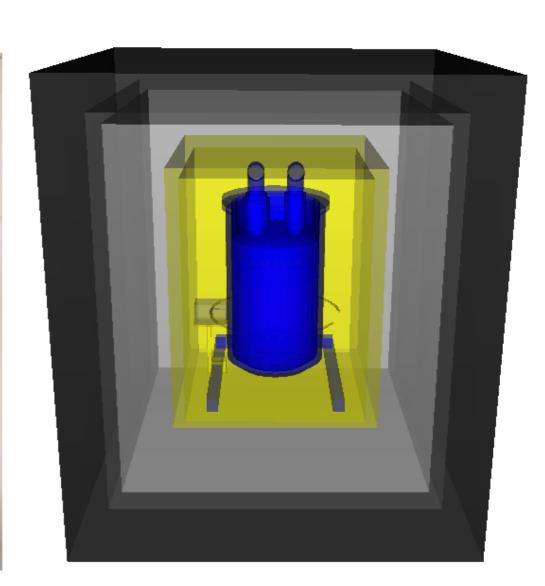




The XENON100 Detector for Dark Matter Searches







Alexander Kish
Physics Institute, University of Zürich

X E N O N Dark Matter Project

Outline

- light detection in the XENON100 detector
- reconstruction of the event vertex
- energy calibration
- electronic recoil background



Light detection in XENON100


Hamamatsu R8520

- 2.5 x 2.5 mm window
- low radioactivity (~10mBq/PMT)




- Top array concentric circles to optimize fiducial cut efficiency
- Bottom PMTs rectangular grid to maximize photocathode coverage
- Average QE: top 23%, bottom ~33%

Target Volume



Top PMT array (98 PMTs)



Bottom PMT array (80 PMTs)

Veto Volume



Top/Side Top arrays (32 PMTs)

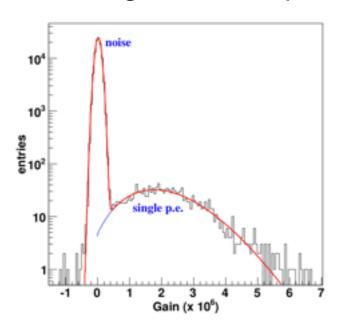


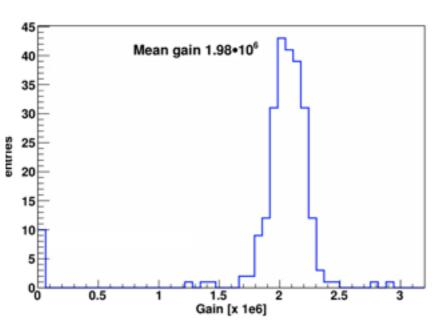
Bottom/Side Bottom arrays (32 PMTs)

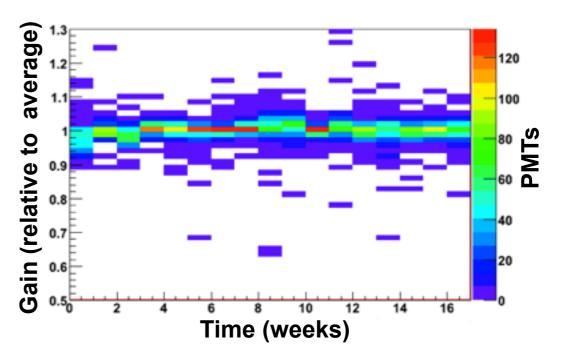


PMT gain calibration

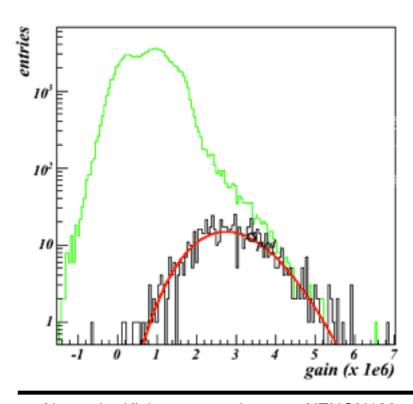
- weekly calibration external with blue LED + optical fibers setup
- PMT gains are equalized

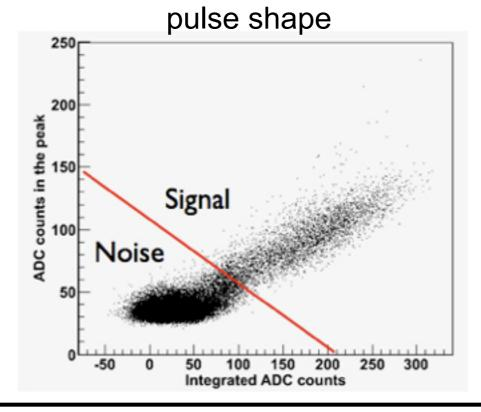


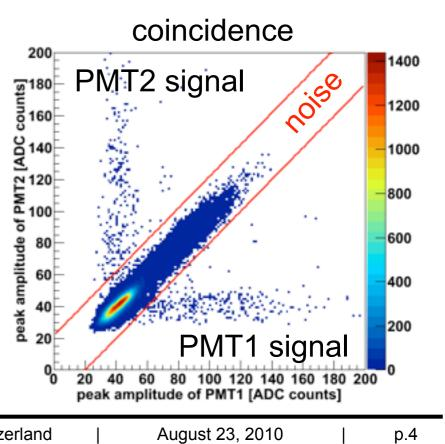




• cuts for noise reduction





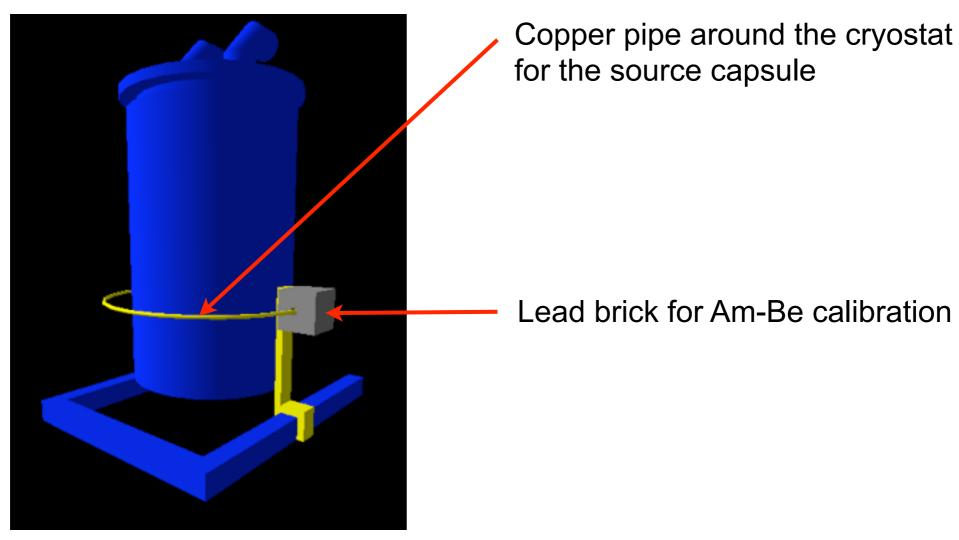


Alexander Kish | XENON100 | CHIPP Plenary Meeting | Gersau, Switzerland |



Calibration with radioactive sources

Calibration with point-like sources ¹³⁷Cs (662 keV), ⁵⁷Co (122 keV), ⁶⁰Co (1.17, 1.33 MeV), and Am-Be sources



- Calibration with internal uniformly distributed sources
- neutron activated xenon: 131mXe (164 keV; 11.8 d), 129mXe (236 keV; 8.9 d)
- 83 mKr (9 keV, 32 keV, 41 keV; $T_{1/2} = 1.8 \text{ h}$) from 83 Rb decay

Spatially uniform calibration of a liquid xenon detector at low energies using 83mKr

A. Manalaysay,^{1,2,*} T. Marrodán Undagoitia,¹ A. Askin,¹ L. Baudis,¹ A. Behrens,¹ A. D. Ferella,¹ A. Kish,¹ O. Lebeda,³ R. Santorelli,¹ D. Vénos,³ and A. Vollhardt¹

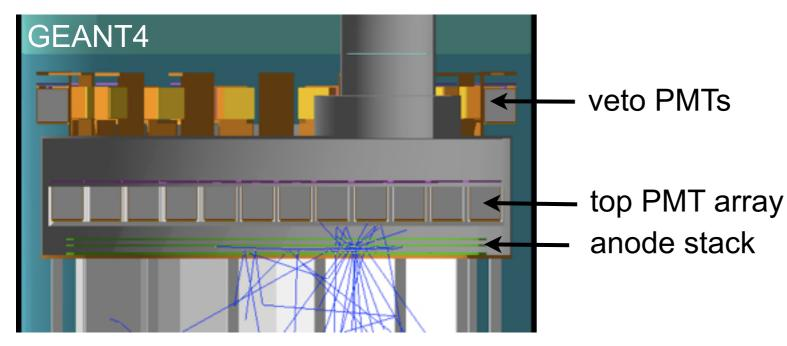
Rev. Sci. Instrum. **81**, 073303 (2010)

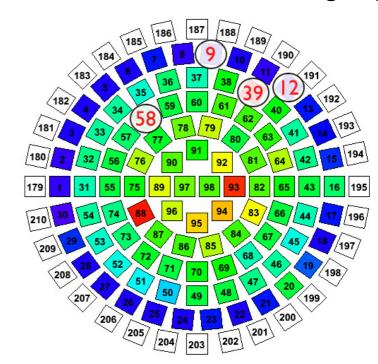



Reconstruction of the event vertex with neural network

- Z-position inferred by the delay time between the S1 and S2
- XY reconstruction with
- support vector machines
- χ 2 minimization
- neural network

• algorithms trained on simulated light patterns





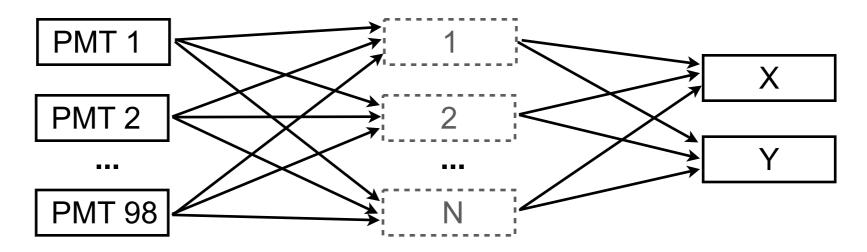


- liquid level between the anode and the lower mesh
- proportional scintillation in the gas phase

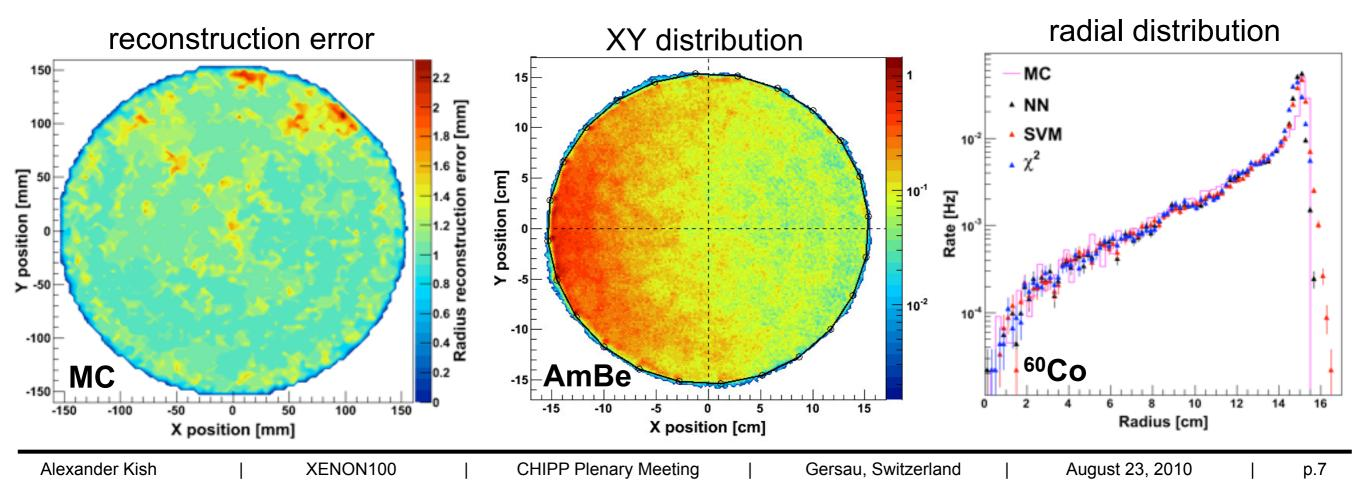


Reconstruction of the event vertex with neural network

• The neural network is a multi-layer perceptron with 98 input neurons (top PMT array) and two output neurons (X and Y coordinates of an event)



- Performance is verified on MC and measured data
- Reconstruction uncertainty of the radial position σ < 2 mm

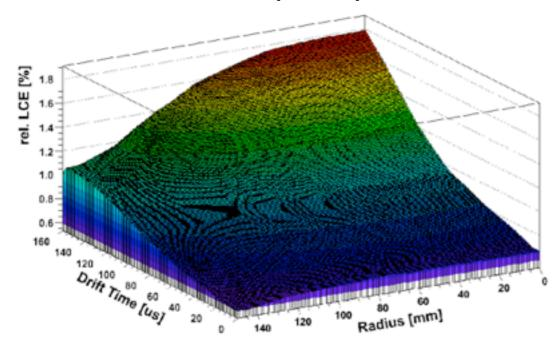




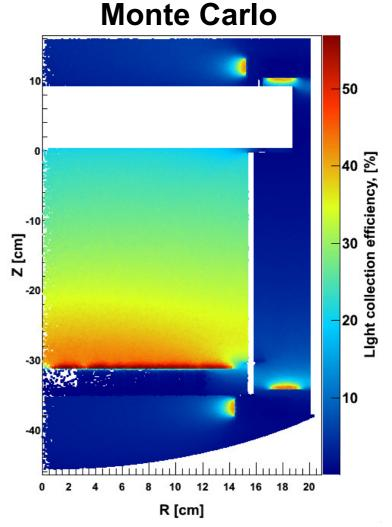
Light collection efficiency and spatial corrections for S1

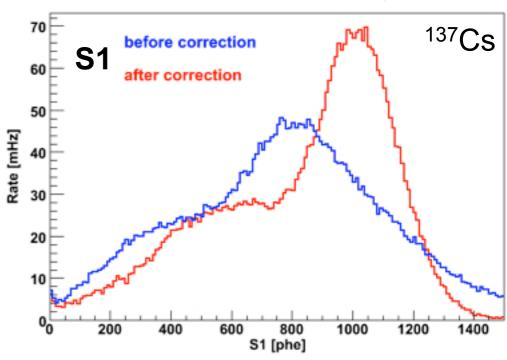
- Collection efficiency for S1 signal
- simulated with GEANT4
- measured at 39.6, 164, 662 keV (agreement within 3%)
- detector response modeled with GEANT4

measurement (137Cs)



 Spatial corrections for S1 energy resolution improves from 24% to 13% at 662 keV

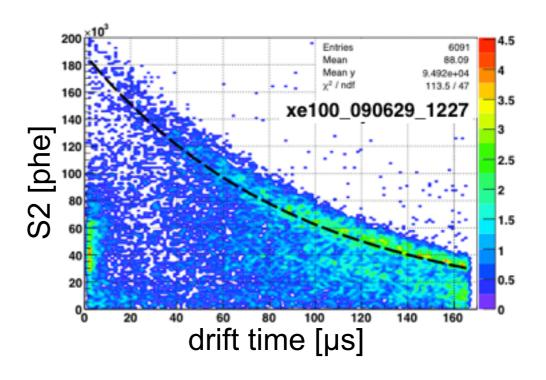




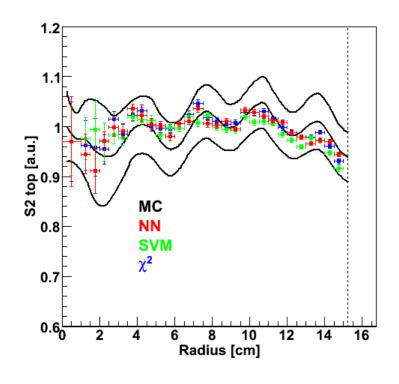


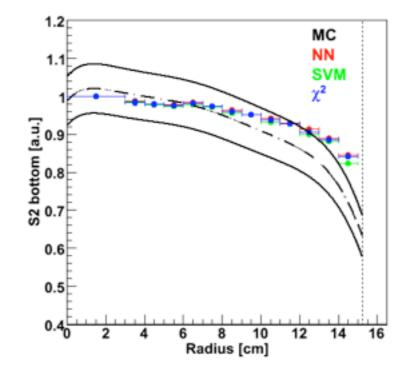
Collection efficiency and spatial corrections for S2

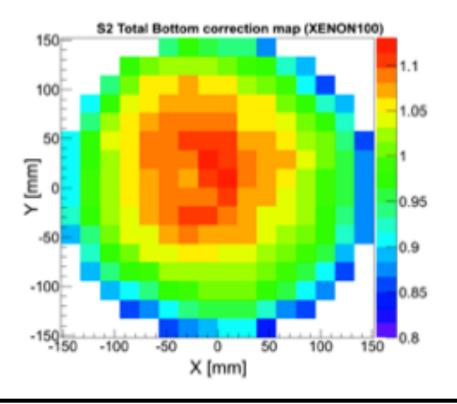
Correction for increase of e⁻ lifetime in LXe
 1st scientific run: 154µs → 192µs correction 75% → 60%



Correction for the LCE variation
 S2 energy resolution improves from 7.3% to 6.5%



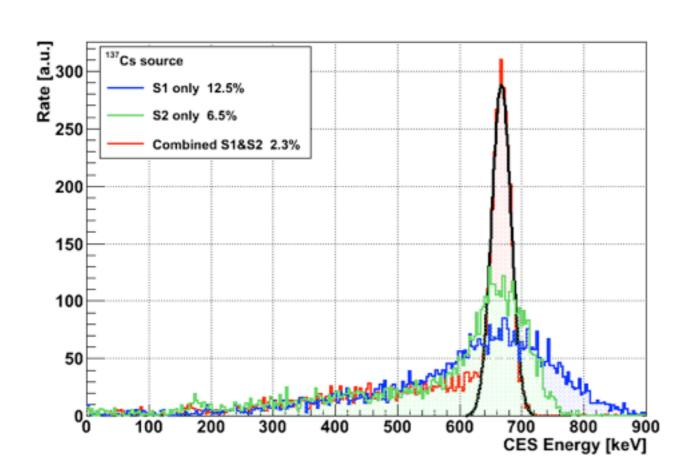


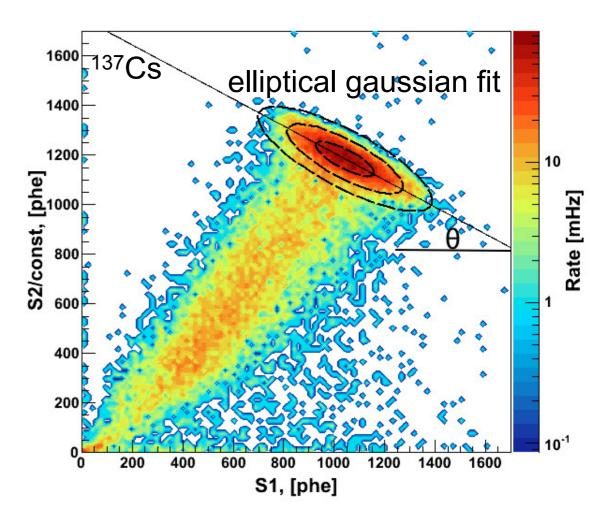


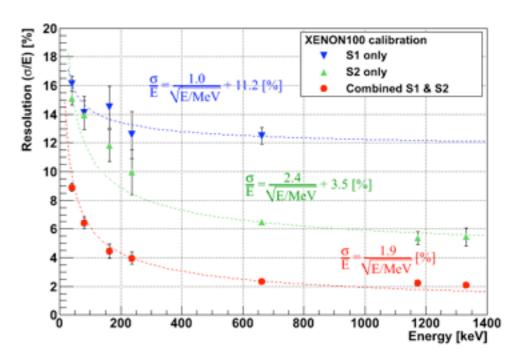


Combined energy scale

- recombination suppression by the external field results in more free electrons and less scintillation photons
- S1 and S2 are anti-correlated
- projection along the major axis of the ellipse provides field-independent combined energy scale









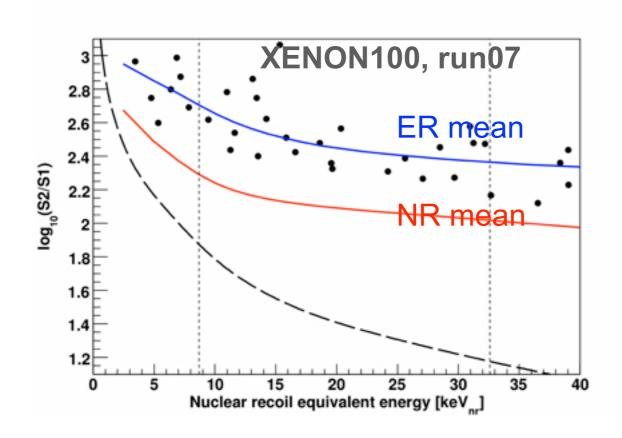
Backgrounds in the XENON100 experiment

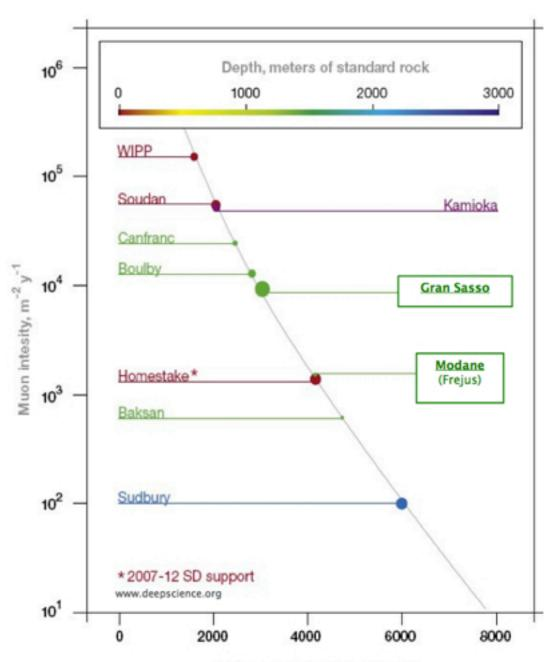
Sources of electron recoil background

- natural radioactivity in the detector and shield materials;
- ²²²Rn contamination in the shield cavity;
- intrinsic contamination of ²²²Rn, ⁸⁵Kr;
- cosmogenic xenon activation during storage at the Earth surface.

Sources of nuclear recoil background

- (α,n) reactions from ²³²Th, ²³⁸U and ²³⁵U decay chains and spontaneous fission of ²³⁸U;
- muon-induced neutrons.





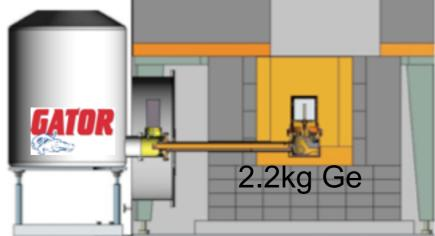
Depth, meters water equivalent



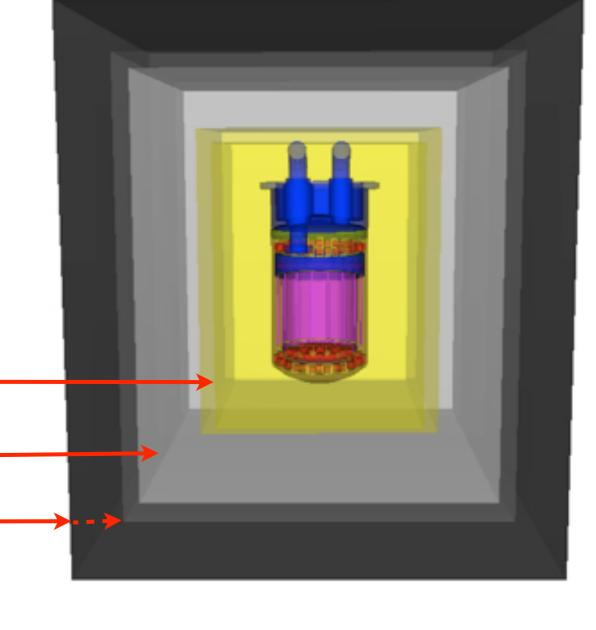
XENON100 background

- all materials screened for radioactive contamination
- screening facility at LNGS





 detector modeled with GEANT4 with high precision



XENON100 Shield:

polyethylene, 20cm

lead, 20cm

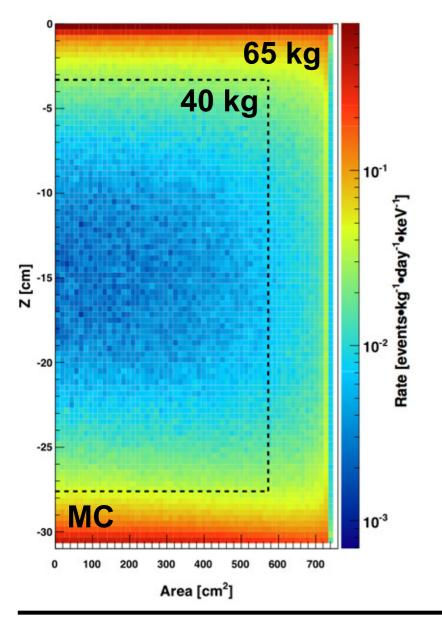
copper, 5cm-

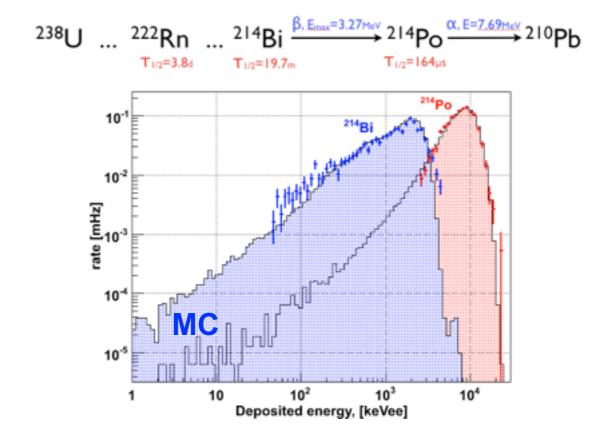
water tanks, 20cm



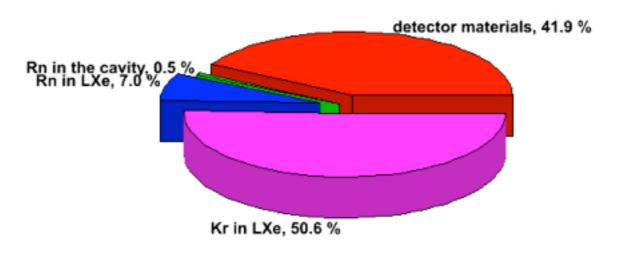
Electronic recoil background

- Intrinsic radon contamination:
- ' β - α ' delayed coincidence analysis
- upper limit 21µBq/kg
- Krypton in LXe:
- ' β - γ ' delayed coincidence analysis
- $^{\text{nat}}$ Kr concentration (143 $^{+130}_{-90}$) ppt (mol/mol)





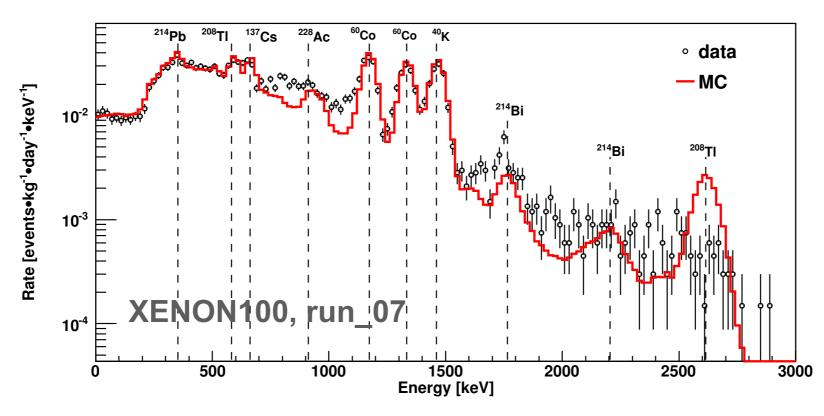
- 40 kg fiducial volume cut 88% BG reduction
- veto coincidence cut additional 70-75% reduction
- intrinsic 85Kr dominates the BG in the inner volume



X E N O N Dark Matter Project

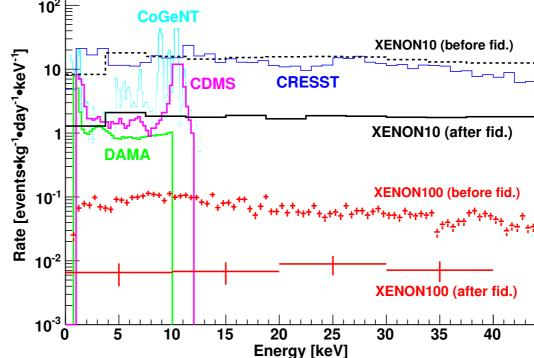
Electronic recoil background

Good agreement of the background model with the measured spectrum



• Background in the fiducial volume two orders of magnitude lower than in XENON10, and

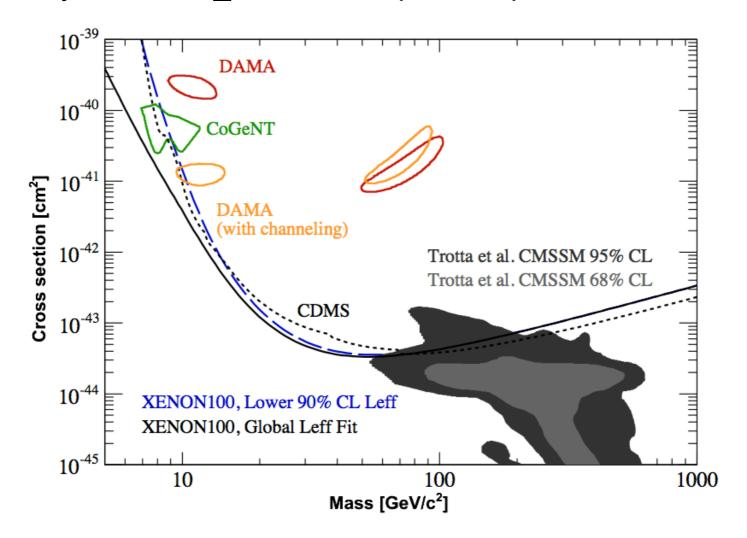
any competing Dark Matter experiment



X E N O N Dark Matter Project

Summary and outlook

- This work helped to understand and improve the detector response (reconstruction of the event vertex, energy resolution)
- The lowest background in a dark matter experiment has been achieved and explained
- First results on the cross-section of the spin-independent WIMP-nucleon elastic scattering are obtained on 11.17 live days from run_07 and accepted for publication in PRL (arXiv:1005.0380)



More than >100 live days of data are acquired in Run_08. Preparing to unblind.